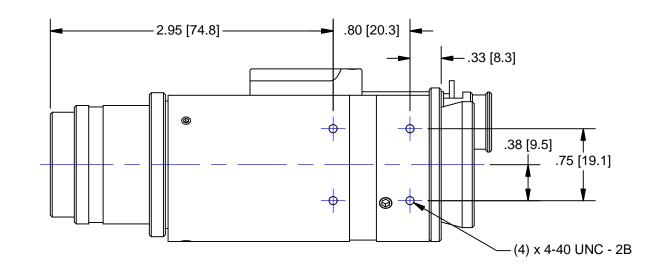
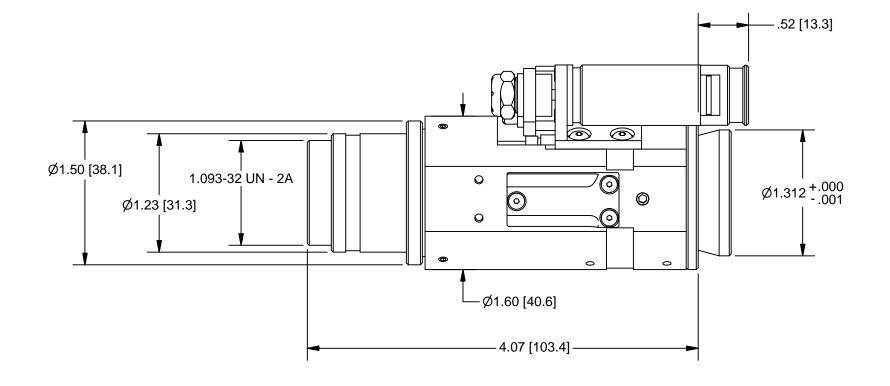
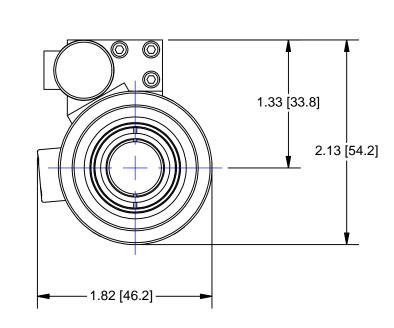




945 East 11th Avenue Tampa, FL 33605 sales@pyramidimaging.com www.pyramidimaging.com 813-786-3785







2-PHASE MOTOR PINOUT

PIN 3 = +5VdcPIN13 = COMMON PIN 8 = FAR LIMIT PIN 12 = NEAR LIMIT PIN 1 = MOTOR A+ PIN 7 = MOTOR A-PIN 6 = MOTOR B+ PIN 11 = MOTOR B-

15 PIN HIGH DENSITY D-SUB

Pyramid Imaging 4951 Adamo Dr. Suite 224 Tampa, FL 33605-5919

Phone: 813.984.0125 Fax: 866.874.9521 www.pyramidimaging.com

USED ON:				
MATERIAL:	UNLESS OTHERWISE SPECIFIED DIMENSIONS ARE IN INCHES AND INCLUDE CHEMICALLY APPLIED OR PLATED FINISHES		P/N SUFFIX DEFINITION -1 CONVERSION COATING -2 PAINTING -3 MARKING -R REWORK	
	TOLERANCE DECXXX	ES: ±.005	SCALE	E: 1:1
FINISH:	DECXX	± .010	DR.:	R. PODLENA
	FRACT.	± 1/64	CH.:	P. BONAFEDE
	ANGLES CONCENTRICITY	± 30' .003 TIR	APP.:	
	BREAK ALL SHARP EDGES .005 MIN010 MAX		DATE DR.: 8/18/2003	
CHAMFER ALL THREADS	MAX. SURF. ROUGH	ECC 22	DO NOT SCALE DRAWING	
30° TO ROOT DIAM.	\bigvee		DO NOT SCALE DRAWING	

P/N SUFFIX DEFINITION -1 CONVERSION COATING AUTHORIZED ONLY FOR -3 MARKING RESPONDING TO REQUEST -R REWORK SCALE: 1:1 NAVITAR DR.: R. PODLENA 0.0 CH.: P. BONAFEDE APP.: 0.0 mm DATE DR.: 8/18/2003

THE CONTENTS OF THIS DOCUMENT ARE PROPRIETARY TO NAVITAR, ITS USE IS FOR QUOTATION OR PERFORMANCE OF WORK FOR inch 1.0 SIZE 25.0

PYRAMID IMAGING

OUTLINE

MOTORIZED (STEPPER) 6x w/2 POS LS (HE)

REV 1-62605 В SHEET 1 OF 1